NEUBERGER BERMAN

NB Private Equity Partners: Update Presentation Financial Information as of 29 February 2020, unless otherwise noted

March 2020

THIS PRESENTATION HAS BEEN CREATED WITH THE BEST AVAILABLE INFORMATION AT THIS TIME. INFORMATION FLOW IN THE PRIVATE EQUITY ASSET CLASS OFTEN LAGS FOR SEVERAL MONTHS. THE PRESENTATION CONTAINS A LARGE AMOUNT OF FORWARD LOOKING STATEMENTS, PROJECTIONS AND PRO FORMA INFORMATION BASED UPON THAT AVAILABLE INFORMATION. THERE CAN BE NO ASSURANCE THAT THOSE STATEMENTS, PROJECTIONS AND PRO FORMA NUMBERS WILL BE CORRECT; ALL OF THEM ARE SUBJECT TO CHANGE AS THE UNDERLYING INFORMATION DEVELOPS.

Chairman's Statement

While the market environment remains fluid given the speed and severity of the COVID-19 crisis, the Board and Manager wanted to provide an update regarding the Company's capital position and portfolio

• Actions Taken:

- Strengthen the Company's capital position
- Focus on conserving capital

• NB working closely with lead private equity managers to:

- Assess impact on portfolio companies
- Understand actions lead private equity managers are taking

• Presentation Focuses on:

- Liquidity / Capital Position
- Portfolio composition

Credit Facility Update

In December 2019, NBPE executed a new ten year credit facility with MassMutual

- \$250 million total facility size inclusive of \$50 million accordion, which was exercised in March 2020
- Ten year borrowing availability period
- Interest rate of L+275 basis points (1.0% L Floor) on drawn amounts
- Max LTV ratio is 45% through end of year eight
- NBPE has acted in a manner consistent with private equity backed companies by drawing down on its credit facility; this will give it a cash balance of ~\$149 million

Capital Position at 31 March 2020

Pro Forma cash at 31 March 2020 is approximately \$149 million

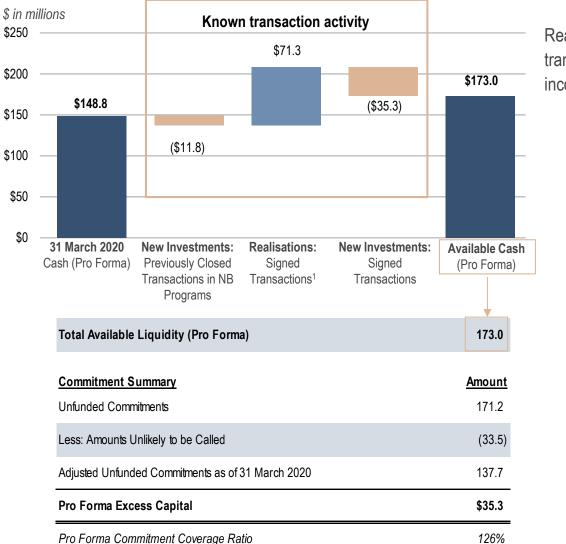
NBPE Pro Forma Cash Position at 31 March 2020¹

\$ in millions

	<u>Amount</u>
Cash as of 29 February 2020	\$9.2
Plus: Credit Facility Borrowings Drawn or In Process	160.0
Plus: Realisation Activity	9.2
Less: New Investments	(26.9)
Less: Cash Expenses (Including Interest)	(2.7)
Pro Forma Cash at 31 March 2020	\$148.8

Capital Position & Excess Available Cash

\$35 million of excess capital available after known transaction activity and adjusted unfunded commitments as of 31 March 2020



Realisations **only include** announced transactions and contractual cash income; **no new realisations assumed**

1. Includes announced sales of LGC and Engineering which are announced but not yet closed and other near term expected realisations. No assurances can be given these transactions will ultimately close.

Credit Facility LTV Ratio Sensitivity Analysis

The credit facility max LTV ratio is 45%; the sensitivity table below shows the various LTVs at 31 March 2020 PF and assuming the credit facility remains fully drawn. The sensitivities assume declines in value from the 29 February 2020 private portfolio, publics are valued at 25 March 2020 and that new investments in March 2020 are held at cost

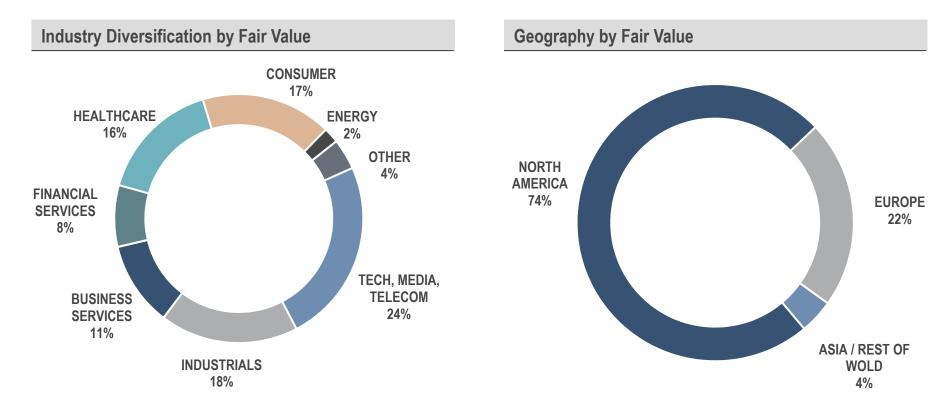
Loan to Value Ratio Sensitivity Table			
Decline in Private Value	LTV Ratio @ \$250		
0%	19.8%		
10%	21.6%		
20%	23.7%		
30%	26.2%		
40%	29.4%		
50%	33.5%		

- The table on the left shows credit facility LTV at various declines in private equity fair value of the existing investment portfolio from 29 February 2020 private valuations
- Publics have been revalued to 25 March 2020
- · Assumes new investments in March 2020 are held at cost
- Credit facility LTV ratios presented as of 31 March 2020 PF
- Max credit facility LTV ratio is 45%

Note: table is presented pro forma for estimated cash activity on slide five.

Portfolio Overview

It is expected the COVID-19 crisis may have a material impact on a number of companies. NBPE's portfolio is broadly diversified across 117 direct investments with \$1,069.5 million of fair value. The portfolio is weighted to North America but has meaningful exposure to Europe



Note: Data as of 29 February 2020. Including 19 legacy fund investments with \$35.4 million of fair value; total investment portfolio value is \$1,104.9 million.

Largest 30 Investments

Investments are based on the 29 February 2020 NAV update and latest private valuations, adjusted for FX rates and public share prices as of 24 March 2020. The top 30 investments represent approximately 56.2% of the portfolio's fair value

Company Name	Lead Sponsor	Sector	Description	Fair Value
Material Handling Systems	THL	Industrials	Systems and solutions utilised in distribution centres	\$37.4
ProAmpac	Pritzker Private Capital	Industrials	Leading global supplier of flexible packaging	32.4
Marquee Brands	Neuberger Berman	Consumer	Portfolio of consumer branded IP assets, licensed to third parties	32.1
USI	KKR	Financial Services	Insurance brokerage and consulting services	32.0
Engineering	NB Renaissance	Technology	Italian based provider of systems integration, consulting and outsourcing service	31.8
Business Services Company*	Not Disclosed	Business Services	Business services company	30.9
Cotiviti	Veritas Capital	Healthcare	Payment accuracy and solutions for the healthcare industry	26.3
LGC	KKR	Healthcare	Provider of life sciences measuring and testing products	26.0
Action	3i	Consumer	European discount retailer	24.6
Staples	Sycamore Partners	Business Services	Provider of office supplies through a business to business platform and retail	24.2
Agiliti	THL	Healthcare	Medical equipment management and services	23.2
AutoStore	THL	Industrials	Leading provider of automation technology	21.4
Telxius	KKR	Communications / Media	Telecommunications infrastructure including fibre-optic cables and telecom towers	20.9
Omega	AEA Investors	Industrials	Leading distributor and assembler of climate control components	18.5
BeyondTrust	Francisco Partners	Technology	Cyber security and secure access solutions	18.2

Note: All valuations on slide 9 and 10 incorporate private valuations as of 31 December 2019 except for BCA and Advisor Group; updated for additional private valuation information received, FX rates and public marks as of 24 March 2020.

9

Company Name	Lead Sponsor	Sector	Description	Fair Value
Qpark	KKR	Transportation	European parking services operator	\$18.1
GFL	BC Partners	Business Services	Waste management services	17.6
Branded Cities Network	Shamrock Capital	Communications / Media	North American advertising media company	17.5
FV Hospital	Quadria Capital	Healthcare	Leading hospital provider in Vietnam	16.9
Finalsite	Bridge Growth Partners	Technology	Communications and learning management software	16.7
Excelitas	AEA Investors	Technology	Sensing, optics and illumination technology	16.3
Accedian	Bridge Growth Partners	Technology	Network testing equipment and software	15.3
Advisor Group	Reverence Capital	Financial Services	Independent broker dealer	14.9
Medplast	JLL Partners	Healthcare	Outsourced medical device manufacturer	13.7
Hivory	KKR	Communications / Media	Owner of telecom towers in France	13.5
Drive Medical	Clayton, Dubilier & Rice	Healthcare	Global distributor of durable medical equipment	12.8
Petsmart / Chewy	BC Partners	Consumer	Online and offline pet supplies retailer	12.5
BCA Marketplace	TDR Capital	Business Services	Provider of vehicle remarketing services	12.0
Leaseplan	TDR Capital	Financial Services	Fleet management services	11.7
Groupo Cortefiel	PAI	Consumer	Spanish apparel retailer	11.6
Top 30 Investments				\$621.1

Note: All valuations on slide 9 and 10 incorporate private valuations as of 31 December 2019 except for BCA and Advisor Group; updated for additional private valuation information received, FX rates and public marks as of 24 March 2020.

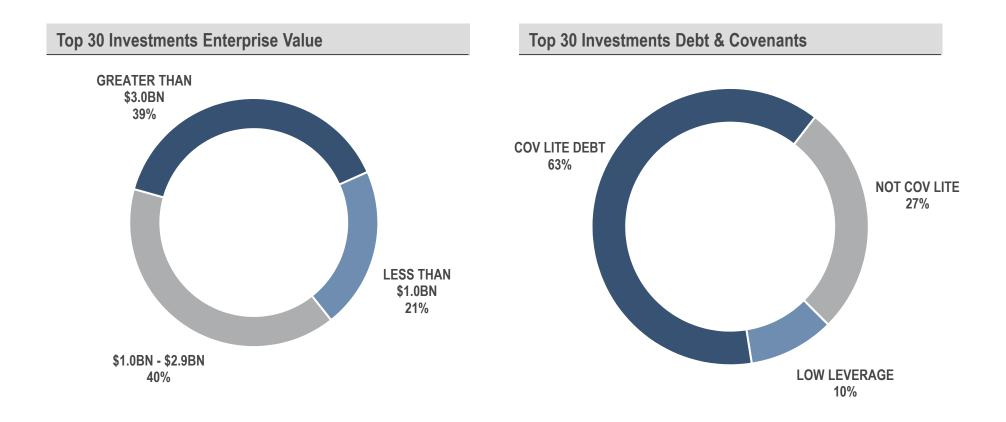
Investment Themes Among Top 30 Positions

Common investment themes / representative transactions among the top 30 investments

Technology / Industrial	Industries with	Long-term Secular Growth	Healthcare Related
Technology	Low Cyclicality	Trends	
 MHS Engineering Autostore BeyondTrust Finalsite Excelitas Accedian 	 USI Business Services Company Action Telxius GFL Hivory BCA 	 MHS Engineering Cotiviti Agiliti Autostore Telxius BeyondTrust Branded Cities Finalsite Excelitas Accedian Medplast Hivory Petsmart / Chewy 	 Cotiviti LGC Agiliti FV Hospital Medplast Drive Medical

Company Size & Covenants of the Top 30 Companies

Of the top 30 companies in NBPE's portfolio, approximately 79% of the fair value is invested in companies larger than \$1.0bn in enterprise value. 73% of the portfolio fair value is invested in companies with cov lite debt or low leverage



Note: Data as of 29 February 2020 and based on the top 30 companies shown previously. Debt covenant analysis does not consider springing debt covenants which may apply to certain draw percentages of underlying company revolvers. Low leverage is defined as 3x net debt / EBITDA or less.



Actions by NB:

- We are working closely with lead private equity managers to analyse the current and potential future impact of the crisis, as well as the action steps they are taking with their portfolio companies
- NB Private Equity is generally pleased with the actions private equity managers are taking with companies. A
 vast majority of managers with whom we have partnered successfully steered their portfolio companies
 through the 2008 Financial Crisis
- Managers are acting with urgency

Private Equity Managers' Current Assessment of Potential Impact:

- Almost all businesses are, or will be, affected in the short term. Longer term impact will be determined by the severity and duration of the crisis, as well as specific company factors
- Businesses hardest hit currently:
 - Businesses that rely on physical locations, or are tied to travel and lodging
 - Businesses exposed to the energy sector
 - Smaller businesses, or business that are less able to withstand significant revenue decreases
 - Businesses that were facing challenges before this crisis
- Businesses showing greatest resilience to date:
 - Business with recurring revenue models
 - Certain subsectors of IT, e.g., enterprise software and network management
 - Certain businesses deemed "essential"
 - Areas of ecommerce
 - Areas of healthcare

Actions Being Taken by the Lead Private Equity Managers

• Actions being taken by Private Equity Managers with portfolio companies include

- Focusing on the safety of their employees, customers and suppliers
- Determining whether a portfolio company's operations are considered "essential", and therefore allowed to continue operations
- Ensuring portfolio companies have appropriate cash and liquidity. Many have instructed their companies to draw down on revolvers
- Addressing potential supply chain disruptions
- Implementing cost reduction plans
- Analysing where they can go on the offensive to increase market share and/or conduct accretive M&A

Chairman's Concluding Remarks

The Board, NB Alternatives and underlying GPs are working to minimise the impact of the COVID-19 crisis on NBPE and its portfolio

Actions Taken:

- Strengthen NBPE's balance sheet and capital preservation
- Assessing the portfolio; working closely with lead private equity managers

Prospective Actions:

- Continuing to work closely with lead private equity managers to understand the crisis and impact on the portfolio
- Based on the market environment and the impact on portfolio companies, NBPE will be making the decisions for the best uses of capital, which includes:
 - Support existing portfolio companies
 - Make new investments
 - Pay down debt
 - Return capital to shareholders
- Against a rapidly evolving backdrop, we appreciate the importance of communicating

• We believe NBPE's portfolio is invested in high-quality businesses, alongside high quality managers

- While almost all companies will be affected, it's unclear how valuations in Q1 2020 may be affected at this time
- The impact in subsequent quarters will depend on the longevity of the health issue and the shape of the subsequent recovery

Schedule of Direct Investments and Disclaimers

Schedule of Direct Investments

Company Name	Asset Class	Investment Date	Lead Sponsor	Fair Value	% of NBPE NAV	Company Name
Accedian	Growth / Venture	Apr-17	Bridge Growth Partners	\$15.3	1.8%	Hydro
Acteon	Large-cap Buyout	Dec-12	KKR	1.1	0.1%	Inflection Energy
ction	Large-cap Buyout	Jan-20	3i Venice	22.0	2.5%	Into University Partnerships
Advisor Group	Mid-cap Buyout	Jul-19	Reverence Capital	14.9	1.7%	Italian Mid-Market Buyout Po
Agiliti	Large-cap Buyout	Jan-19	THL	23.2	2.7%	J.Crew Group
Ndevron	Large-cap	Sep-19	EQT	3.0	0.3%	Kyobo Life Insurance Co.
Nex & Ani	Mid-cap Buyout	May-15	Lion Capital	0.0	0.0%	Lasko Products
American Dental Partners, Inc.	Mid-cap Buyout	Feb-12	JLL Partners	4.3	0.5%	Leaseplan
Aster / DM Healthcare	Mid-cap Buyout	Jun-14	Olympus Capital	1.7	0.2%	LGC
AutoStore	Mid-cap Buyout	Jul-19	THL	21.7	2.5%	Looking Glass
Avantor	Large-cap Buyout	Feb-18	New Mountain Capital	6.3	0.7%	Marquee Brands
BackOffice	Mid-cap Buyout	Dec-17	Bridge Growth Partners	3.0	0.3%	Material Handling Systems
BarTaco	Mid-cap Buyout	Nov-19	L. Catterton	5.0	0.6%	Medplast
BCAMarketplace	Mid-cap Buyout	Nov-19	TDR Capital	13.0	1.5%	MHS
Beyond Trust	Mid-cap Buyout	Jun-18	Francisco Partners	18.2	2.1%	Milani
3K China	Mid-cap Buyout	Aug-18	Cartesian Capital Group	4.0	0.5%	Mills Fleet Farms
Black Knight Financial Services	Large-cap Buyout	Dec-13	THL	0.6	0.1%	NB Alternatives Credit Oppor
Blue Nile	Income Investment	Mar-17	Bain Capital	2.9	0.3%	NB Specialty Finance Progra
Boa Vista	Mid-cap Buyout	Nov-12	TMG Capital	4.8	0.5%	Nextlevel
Branded Cities Network	Mid-cap Buyout	Nov-17	Shamrock Capital	17.5	2.0%	OB Hospitalist Group
Branded Toy Company*	Mid-cap Buyout	Jul-17	Not Disclosed	10.6	1.2%	OB Hospitalist Group - Debt
Brightview	Large-cap Buyout	Dec-13	KKR	6.1	0.7%	Omega Environmental Tech
Business Services Company*	Large-cap Buyout	Oct-17	Not Disclosed	30.9	3.5%	Optiv
Bylight	Mid-cap Buyout	Jun-17	Sagewind Partners	9.1	1.0%	Perspecta
Carestream	Income Investment	Jun-17	CD&R	9.3	1.1%	Petsmart
Catalina - Equity	Special Situations	Jun-17	Not Disclosed	1.0	0.1%	Plaskolite
Central Security Group	Income Investment	Nov-14	Summit Partners	2.4	0.3%	ProAmpac
Centro	Growth / Venture	Jun-15	FTV Capital	3.9	0.4%	ProAmpac - 2nd Lien
CH Guenther	Mid-cap Buyout	May-18	Pritzker Group	10.6	1.2%	Prosper
Clearent	Growth / Venture	Jun-18	FTV Capital	4.6	0.5%	Qpark
Compliance Solutions Strategies	Mid-cap Buyout	Apr-17	CIP Capital	7.7	0.9%	Renaissance Learning
Concord Bio	Growth / Venture	Jun-16	Quadria Capital	5.5	0.6%	Rino Mastrotto Group
Connector Company*	Growth / Venture	Oct-15	Not Disclosed	4.0	0.5%	RiverBed
Consumer Retail Company*	Large-cap	Feb-20	Not Disclosed	7.6	0.9%	SafeFleet
Corona Industrials	Mid-cap Buyout	Jun-14	Victoria Capital	1.4	0.2%	Saguaro
CrownRock Minerals	Mid-cap Buyout	Jun-18	Lime Rock Partners	3.5	0.4%	Schumacher
CSC Service Works	Mid-cap Buyout	Mar-15	Pamplona Capital	6.1	0.7%	Shelf Drilling
Digital River (Equity)	Mid-cap Buyout	Feb-15	Siris Capital	8.9	1.0%	Snagajob
Digital River 2L Debt	Income Investment	Feb-15	Siris Capital	0.9	0.1%	Solace Systems
Edelman	Large-cap Buyout	Aug-18	Hellman & Friedman	4.6	0.5%	SolarWinds
Ellucian	Large-cap Buyout	Sep-15	TPG Capital	9.5	1.1%	Specialty Drug Pharma. Con
Engineering Ingegneria Informatica	Mid-cap Buyout	May-16	NB Renaissance	32.3	3.7%	Staples
Evoqua Equity	Mid-cap Buyout	Jan-14	AEA Investors	9.8	1.1%	Stratus Technologies
Exact	Mid-cap Buyout	Aug-19	KKR	6.3	0.7%	Syniverse Technologies
Excelitas	Mid-cap Buyout	Nov-17	AEA Investors	16.3	1.9%	Taylor Precision Products
Extraction Oil & Gas	Mid-cap Buyout	May-14	Yorktown Partners	1.1	0.1%	Technology Company (Encr
Final Site	Mid-cap Buyout	Nov-16	Bridge Growth Partners	16.7	1.9%	Telxius
First Data	Large-cap Buyout	Sep-07	KKR	5.3	0.6%	Uber
Fortress	Mid-cap Buyout	Jun-17	Quadria Capital	16.9	1.9%	Uniasselvi
Gardner Denver, Inc.	Large-cap Buyout	Jul-13	KKR	9.7	1.1%	USI
GC Services	Mid-cap Buyout	Jan-16	Owner Resource Group	2.0	0.2%	Velocidi
Genetic Testing Company - Equity*	Special Situations	Jun-13	Not Disclosed	8.1	0.9%	Verifone
GFL	Large-cap Buyout	Jul-18	BC Partners	19.0	2.2%	Verscend
Groupo Cortefiel	Large-cap Buyout	Oct-17	PA	11.8	1.4%	Vertiv
Healthcare Company - In-home Devices	Mid-cap Buyout	Jun-18	Not Disclosed	4.4	0.5%	West Marine
Healthcare Services Company	Large-cap Buyout	Feb-18	Not Disclosed	4.5	0.5%	Wind River Environmental
Hilsinger	Mid-cap Buyout	May-14	Blue Point Capital	0.0	0.0%	ZPG
Hisingen Hivory	Large-cap Buyout	Dec-18	KKR	13.7	1.6%	Net Other Assets, incl. Escro
Holley	Mid-cap Buyout	Oct-18	Sentinel Capital	8.1	0.9%	Total Direct Investments
Hub	Large-cap Buyout	Mar-19	Altas Partners	6.5	0.9%	וטומו שוופטו ווועפטווופוווט
1147	Large-cap Buyout	War-19	Avias Partners	C.0	U.1 76	

company Name	Asset Class	Investment Date	Lead Sponsor	Fair Value	% of NBPE
					NAV
ydro	Mid-cap Buyout	Dec-18	NB Renaissance	2.4	0.3%
flection Energy	Mid-cap Buyout	Oct-14	Chambers Energy	3.8	0.4%
to University Partnerships	Mid-cap Buyout	Apr-13	Leeds Equity Partners	2.3	0.3%
alian Mid-Market Buyout Portfolio	Mid-cap Buyout	Jun-18	NB Renaissance	16.8	1.9%
Crew Group	Large-cap Buyout	Mar-11	TPG / Leonard Green	0.5	0.1%
yobo Life Insurance Co.	Mid-cap Buyout	Dec-07	Corsair Capital Partners	1.8	0.2%
asko Products	Special Situations	Nov-16	Comvest Partners	9.6	1.1%
easeplan	Mid-cap Buyout	Apr-16	TDR Capital	11.7	1.4%
GC	Large-cap Buyout	Mar-16	KKR	28.2	3.2%
ooking Glass	Growth / Venture	Feb-15	Alsop Louie	1.7	0.2%
larquee Brands	Special Situations	Dec-14	Neuberger Berman	32.1	3.7%
laterial Handling Systems	Mid-cap Buyout	Apr-17	THL	37.4	4.3%
ledplast	Mid-cap Buyout	Jun-18	JLL Partners	13.7	1.6%
IHS	Mid-cap Buyout	Mar-17	Harvest Partners	7.1	0.8%
lilani	Mid-cap Buyout	Jun-18	Gryphon Investors	3.7	0.4%
lills Fleet Farms	Large-cap Buyout	Feb-16	KKR	3.4	0.4%
B Alternatives Credit Opportunities Program	Income Investment	Sep-19	Neuberger Berman	22.0	2.5%
B Specialty Finance Program	Income Investment	Oct-18	Neuberger Berman	7.6	0.9%
extlevel	Mid-cap Buyout	Aug-18	Blue Point Capital	5.2	0.6%
B Hospitalist Group	Mid-cap Buyout	Aug-17	Gryphon Investors	0.7	0.1%
B Hospitalist Group - Debt	Income Investment	Aug-17	Gryphon Investors	3.5	0.4%
mega Environmental Technologies	Mid-cap Buyout	Feb-17	AEA Investors	18.5	2.1%
ptiv	Income Investment	Feb-17	KKR	0.6	0.1%
erspecta	Mid-cap Buyout	Nov-10	Veritas Capital	4.7	0.5%
etsmart	Large-cap Buyout	Jun-15	BC Partners	12.5	1.4%
laskolite	Mid-cap Buyout	Dec-18	Pritzker Group	5.9	0.7%
roAmpac	Mid-cap Buyout Mid-cap Buyout	Nov-16	Pritzker Group	26.4	3.0%
roAmpac - 2nd Lien	Income Investment	Nov-16	Pritzker Group	6.0	0.7%
rosper	Growth / Venture	Apr-15	Multiple Sponsors	1.7	0.7%
Ipark	Large-cap Buyout	Oct-17	KKR	18.4	2.1%
enaissance Learning	Mid-cap Buyout	Jun-18	Francisco Partners	8.6	2.1%
•					
ino Mastrotto Group	Mid-cap Buyout	Aug-19	NB Renaissance	3.8	0.4%
iverBed	Mid-cap Buyout	Feb-15	Thoma Bravo	1.7	0.2%
afeFleet	Mid-cap Buyout	May-18	Oak Hill Capital Partners	4.5	0.5%
aguaro	Mid-cap Buyout	Jul-13	Pine Brook	9.7	1.1%
chumacher	Income Investment	Oct-15	Onex	9.7	1.1%
helf Drilling	Mid-cap Buyout	Feb-13	Castle Harlan Partners	0.2	0.0%
nagajob	Growth / Venture	Jun-16	NewSpring Capital	4.9	0.6%
olace Systems	Growth / Venture	Apr-16	Bridge Growth Partners	10.6	1.2%
olarWinds	Large-cap Buyout	Feb-16	Thoma Bravo	13.2	1.5%
pecialty Drug Pharma. Company*	Mid-cap Buyout	Oct-15	Not Disclosed	1.3	0.1%
taples	Large-cap Buyout	Sep-17	Sycamore Partners	26.1	3.0%
tratus Technologies	Mid-cap Buyout	Apr-14	Siris Capital	3.4	0.4%
yniverse Technologies	Large-cap Buyout	Feb-11	Carlyle Group	2.5	0.3%
aylor Precision Products	Mid-cap Buyout	Jul-12	Centre Partners	0.8	0.1%
echnology Company (Encryption App)*	Growth / Venture	Aug-14	Not Disclosed	0.2	0.0%
elxius	Large-cap Buyout	Oct-17	KKR	21.3	2.4%
ber	Growth / Venture	Jul-18	TPG	4.4	0.5%
niasselvi	Mid-cap Buyout	Jun-18	Vinci Partners	8.3	1.0%
SI	Large-cap Buyout	Jun-17	KKR	32.0	3.7%
elocidi	Growth / Venture	Dec-16	Pilot Growth	0.0	0.0%
erifone	Large-cap Buyout	Aug-18	Francisco Partners	8.9	1.0%
erscend	Income Investment	Aug-18	Veritas Capital	26.3	3.0%
ertiv	Special Situations	Nov-16	Platinum Equity	8.3	1.0%
/est Marine	Mid-cap Buyout	Sep-17	Monomoy Capital	9.5	1.0%
/ind River Environmental	Mid-cap Buyout Mid-cap Buyout	Apr-17	Gryphon Investors	9.5	0.7%
		Jul-18	Silver Lake Partners	7.9	0.7%
PG et Other Assets, incl. Escrow / (Liabilities)	Large-cap Buyout	Jui-To	Oliver Earle Farmers	(\$0.5)	n.a.

Note: As of 29 February 2020.

* Due to confidentiality provisions, company name cannot be disclosed.

AL CHORE

Investment Manager:	NB Alternatives Advisers LLC 325 N. Saint Paul Street Suite 4900 Dallas, TX 75201 United States of America
Investor Relations:	Web: www.nbprivateequitypartners.com Email: IR_NBPE@nb.com Tel: +1.214.647.9593
Media Relations:	Kaso Legg Communications Charles Gorman Tel: +44.20.3137.7823 Email: nbpe@kl-communications.com

THIS DOCUMENT, ANY PRESENTATION MADE IN CONJUNCTION WITH THIS DOCUMENT AND ANY ACCOMPANYING MATERIALS (THE "INVESTOR MATERIALS") ARE STRICTLY CONFIDENTIAL AND MAY NOT BE COPIED, DISTRIBUTED, PUBLISHED OR REPRODUCED IN WHOLE OR IN PART, OR DISCLOSED OR DISTRIBUTED BY RECIPIENTS TO ANY OTHER PERSON. ANY RECIPIENT OF THE INVESTOR MATERIALS AGREES TO KEEP PERMANENTLY CONFIDENTIAL ALL INFORMATION THEREIN NOT ALREADY IN THE PUBLIC DOMAIN.

The Investor Materials are not for release, publication or distribution (directly or indirectly) in or into the United States, Canada, Australia, Japan, the Republic of South Africa or to any "US person" as defined in Regulation S under the United States Securities Act of 1933, as amended (the "Securities Act") or into any other jurisdiction where applicable laws prohibit their release, distribution or publication. They do not constitute an offer of securities for sale anywhere in the world, including in or into the United States, Canada, Australia Japan or the Republic of South Africa. No recipient may distribute, or make available, the Investor Materials(directly or indirectly) to any other person. Recipients of the Investor Materials should inform themselves about and observe any applicable legal requirements in their jurisdictions. In particular, the distribution of the Investor Materials may in certain jurisdictions be restricted by law. Accordingly, recipients represent that they are able to receive the Investor Materials without contravention of any applicable legal or regulatory restrictions in the jurisdiction in which they reside or conduct business.

The Investor Materials have been prepared by NB Private Equity Partners Limited ("NBPE") and NB Alternatives Advisers LLC (the "Investment Manager"). No member of the Neuberger Berman Group nor any of their respective directors, officers, employees, advisors, representatives, or other agents makes or has been authorised to make any representation or warranties (express or implied) in relation to NBPE or as to the truth, accuracy or completeness of the Investor Materials, or any other written or oral statement provided, or any information on which the Investor Materials is based (including, without limitation, information obtained from third parties) or any other information or representations supplied or made in connection with the Investor Materials or as to the reasonableness of any projections which the Investor Materials contain. The aforementioned persons disclaim any and all responsibility and liability whatsoever, whether arising in tort, contract or otherwise, for any errors, omissions or inaccuracies in such information or opinions or for any loss, cost or damage suffered or incurred howsoever arising, directly or indirectly, from any use of the Investor Materials or their contents by the recipient or any other person or otherwise in connection with the Investor Materials. Persons receiving or reviewing the Investor Materials must make all trading and investment decisions in reliance on their own judgement. No statement in the Investor Materials is intended to be nor may be construed as a profit forecast.

In particular, no representation or warranty is given as to the achievement or reasonableness of, and no reliance should be placed on any projections, targets, estimates or forecasts contained in the Investor Materials and nothing in the Investor Materials is or should be relied on as a promise or representation as to the future. The name "Neuberger Berman" is used interchangeably throughout these materials for a number of entities that are part of, or are associated with, the Neuberger Berman Group and when used in this notice includes all such entities.

This Investor Materials do not constitute a prospectus or offering memorandum or an offer in respect of any securities and are not intended to provide the basis for any decision in respect of NBPE or other evaluation of any securities of NBPE or any other entity and should not be considered as a recommendation that any investor should subscribe for or purchase any such securities or engage in any investment activity (as defined in the Financial Services and Markets Act 2000 ("FSMA")) in any jurisdiction nor shall they, or any part of them, or the fact of their distribution in any manner whatsoever form the basis of, or be relied on in connection with, any contract or investment decision whatsoever, in any jurisdiction. Neither the issue of the Investor Materials nor any part of their contents constitutes an offer to sell or invitation to purchase any securities of NBPE and no information set out in the Investor Materials or referred to in other written or oral information is intended to form the basis of any contract of sale, investment decision or any decision to purchase any securities referred to in it.

The information contained in the Investor Materials is given as at the date of its publication (unless otherwise marked) and is subject to updating, revision and amendment. No reliance may be placed for any purpose whatsoever on the information of opinions contained in the Investor Materials or on their completeness, accuracy or fairness. The contents of the Investor Materials have not been approved by any competent regulatory or supervisory authority. The Investor Materials are not intended to be complete or to constitute all of the information necessary to adequately evaluate the consequences of investing in NBPE. The contents of the Investor Materials have not been approved (in whole or any part) by any competent regulatory or supervisory authority.

The Investor Materials are made available for information purposes only. The Investor Materials, which are not a prospectus or listing particulars or an admission document, do not contain any representations, do not constitute or form part of any offer or invitation to sell or transfer, or to underwrite, subscribe for or acquire, any shares or other securities, and do not constitute or form any part of any solicitation of any such offer or invitation, nor shall they are or any part of them or the fact of their distribution form the basis of or be relied upon in connection with any contract therefore, and do not constitute a recommendation regarding the securities of NBPE.

Neither NBPE nor Neuberger Berman gives any undertaking to provide the recipient with access to any additional information, or to update the Investor Materials or any additional information, or to correct any inaccuracies in them which may become apparent and the distribution of the Investor Materials shall not be deemed to be any form of commitment on the part of NBPE, the Investment Manager or Neuberger Berman to proceed with any transaction.

THE PROMOTION OF NBPE AND THE DISTRIBUTION OF THE INVESTOR MATERIALS IN THE UNITED KINGDOM IS RESTRICTED BY LAW. ACCORDINGLY, THIS COMMUNICATION IS DIRECTED ONLY AT (I) PERSONS OUTSIDE THE UNITED KINGDOM TO WHOM IT IS LAWFUL TO COMMUNICATE TO, OR (II) PERSONS HAVING PROFESSIONAL EXPERIENCE IN MATTERS RELATING TO INVESTMENTS WHO FALL WITHIN THE DEFINITION OF "INVESTMENT PROFESSIONALS" IN ARTICLE 19(5) OF THE FINANCIAL SERVICES AND MARKETS ACT 2000 (FINANCIAL PROMOTION) ORDER 2005 (AS AMENDED), OR (III) HIGH NET WORTH COMPANIES. UNINCORPORATED ASSOCIATIONS AND PARTNERSHIPS AND TRUSTEES OF HIGH VALUE TRUSTS AS DESCRIBED IN ARTICLE 49(2) OF THE FINANCIAL SERVICES AND MARKETS ACT 2000 (FINANCIAL PROMOTION) ORDER 2005 (AS AMENDED); PROVIDED THAT IN THE CASE OF PERSONS FALLING INTO CATEGORIES (II) OR (III), THE COMMUNICATION IS ONLY DIRECTED AT PERSONS WHO ARE ALSO "QUALIFIED INVESTORS" AS DEFINED IN SECTION 86 OF THE FINANCIAL SERVICES AND MARKETS ACT 2000 (EACH A "RELEVANT PERSON"). ANY INVESTMENT OR INVESTMENT ACTIVITY TO WHICH THIS COMMUNICATION RELATES IS AVAILABLE ONLY TO AND WILL BE ENGAGED IN ONLY WITH SUCH RELEVANT PERSONS. PERSONS WITHIN THE UNITED KINGDOM WHO RECEIVE THIS COMMUNICATION (OTHER THAN PERSONS FALLING WITHIN (II) AND (III) ABOVE) SHOULD NOT RELY ON OR ACT UPON THIS COMMUNICATION. YOU REPRESENT AND AGREE THAT YOU ARE A RELEVANT PERSON. NBPE HAS NOT BEEN, AND HAS NO INTENTION TO BE, REGISTERED UNDER THE U.S. INVESTMENT COMPANY ACT OF 1940, AS AMENDED (THE "INVESTMENT COMPANY ACT") AND INVESTORS ARE NOT AND WILL NOT BE ENTITLED TO THE BENEFITS OF THAT ACT. THE SECURITIES DESCRIBED IN THIS DOCUMENT HAVE NOT BEEN AND WILL NOT BE REGISTERED UNDER THE SECURITIES ACT OR THE LAWS OF ANY STATE OF THE UNITED STATES. CONSEQUENTLY, SUCH SECURITIES MAY NOT BE OFFERED OR SOLD IN THE UNITED STATES OR TO U.S. PERSONS (AS SUCH TERM IS DEFINED IN REGULATION S UNDER THE SECURITIES ACT) UNLESS SUCH SECURITIES ARE REGISTERED UNDER THE SECURITIES ACT OR AN EXEMPTION FROM THE REGISTRATION REQUIREMENT OF THE SECURITIES ACT IS AVAILABLE. NO PUBLIC OFFERING OF THE SECURITIES IS BEING MADE IN THE UNITED STATES. PROSPECTIVE INVESTORS SHOULD TAKE NOTE THAT ANY SECURITIES MAY NOT BE ACQUIRED BY INVESTORS USING ASSETS OF ANY RETIREMENT PLAN OR PENSION PLAN THAT IS SUBJECT TO PART 4 OF SUBTITLE B OF TITLE I OF THE UNITED STATES EMPLOYEE RETIREMENT INCOME SECURITY ACT OF 1974. AS AMENDED ("ERISA") OR SECTION 4975 OF THE UNITED STATES INTERNAL REVENUE CODE OF 1986, AS AMENDED (THE "CODE"), ENTITIES WHOSE UNDERLYING ASSETS ARE CONSIDERED TO INCLUDE "PLAN ASSETS" OF ANY SUCH RETIREMENT PLAN OR PENSION PLAN, OR ANY GOVERNMENTAL PLAN, CHURCH PLAN, NON-U.S. PLAN OR OTHER INVESTOR SUBJECT TO ANY STATE, LOCAL, NON-U.S. OR OTHER LAWS OR REGULATIONS SIMILAR TO TITLE I OR ERISA OR SECTION 4975 OF THE CODE OR THAT WOULD HAVE THE EFFECT OF THE REGULATIONS ISSUED BY THE UNITED STATES DEPARTMENT OF LABOR SET FORTH AT 29 CFR SECTION 2510.3-101. AS MODIFIED BY SECTION 3(42) OF ERISA. THE MERITS OR SUITABILITY OF ANY SECURITIES MUST BE INDEPENDENTLY DETERMINED BY THE RECIPIENT ON THE BASIS OF ITS OWN INVESTIGATION AND EVALUATION OF NBPE. THE INVESTMENT MANAGER, AND NEUBERGER BERMAN. ANY SUCH DETERMINATION SHOULD INVOLVE, AMONG OTHER THINGS, AN ASSESSMENT OF THE LEGAL, TAX, ACCOUNTING, REGULATORY, FINANCIAL, CREDIT AND OTHER RELATED ASPECTS OF THE SECURITIES. RECIPIENTS OF THIS DOCUMENT AND THE PRESENTATION ARE RECOMMENDED TO SEEK THEIR OWN INDEPENDENT LEGAL, TAX, FINANCIAL AND OTHER ADVICE AND SHOULD RELY SOLELY ON THEIR OWN JUDGMENT, REVIEW AND ANALYSIS IN EVALUATING NBPE, THE INVESTMENT MANAGER, AND NEUBERGER BERMAN, AND THEIR BUSINESS AND AFFAIRS. THIS INVESTOR MATERIALS MAY CONTAIN CERTAIN FORWARD-LOOKING STATEMENTS. FORWARD-LOOKING STATEMENTS RELATE TO EXPECTATIONS, BELIEFS, PROJECTIONS, FUTURE PLANS AND STRATEGIES, ANTICIPATED EVENTS OR TRENDS AND SIMILAR EXPRESSIONS CONCERNING MATTERS THAT ARE NOT HISTORICAL FACTS. IN SOME CASES, FORWARD-LOOKING STATEMENTS CAN BE INDENTIFIED BY TERMS SUCH AS "ANTICIPATE". BELIEVE". "COULD". "ESTIMATE". "EXPECT". "INTEND". "MAY". "PLAN". "POTENTIAL". "SHOULD". "WILL". AND "WOULD". OR THE NEGATIVE OF THOSE TERMS OR OTHER COMPARABLE TERMINOLOGY. THE FORWARD- LOOKING STATEMENTS ARE BASED ON NBPE'S AND/OR NEUBERGER BERMAN'S BELIEFS, ASSUMPTIONS AND EXPECTATIONS OF FUTURE PERFORMANCE AND MARKET DEVELOPMENTS, TAKING INTO ACCOUNT ALL INFORMATION CURRENTLY AVAILABLE AND ARE INTENDED ONLY TO ILLUSTRATE HYPOTHETICAL RESULTS UNDER THOSE BELIEFS, ASSUMPTIONS AND EXPECTATIONS (NOT ALL OF WHICH WILL BE SPECIFIED HEREIN), NOT ALL RELEVANT EVENTS OR CONDITIONS MAY HAVE BEEN CONSIDERED IN DEVELOPING SUCH BELIEFS. ASSUMPTIONS AND EXPECTATIONS. THESE BELIEFS, ASSUMPTIONS, AND EXPECTATIONS CAN CHANGE AS A RESULT OF MANY POSSIBLE EVENTS OR FACTORS, NOT ALL OF WHICH ARE KNOWN OR ARE WITHIN NBPE'S OR NEUBERGER BERMAN'S CONTROL. IF A CHANGE OCCURS, NBPE'S BUSINESS, FINANCIAL CONDITION, LIQUIDITY AND RESULTS OF OPERATIONS MAY VARY MATERIALLY FROM THOSE EXPRESSED IN FORWARD-LOOKING STATEMENTS. SOME OF THE FACTORS THAT COULD CAUSE ACTUAL RESULTS TO VARY FROM THOSE EXPRESSED IN FORWARD-LOOKING STATEMENTS, INCLUDE, BUT ARE NOT LIMITED TO: THE FACTORS DESCRIBED IN THE INVESTOR MATERIALS; THE RATE AT WHICH NBPE DEPLOYS ITS CAPITAL IN INVESTMENTS AND ACHIEVES EXPECTED RATES OF RETURN; NBPE'S AND THE INVESTMENT MANAGER'S ABILITY TO EXECUTE NBPE'S INVESTMENT STRATEGY. INCLUDING THROUGH THE IDENTIFICATION OF A SUFFICIENT NUMBER OF APPROPRIATE INVESTMENTS: THE CONTINUATION OF THE INVESTMENT MANAGER AS MANAGER OF NBPE'S INVESTMENTS. THE CONTINUED AFFILIATION WITH NEUBERGER BERMAN OF ITS KEY INVESTMENT PROFESSIONALS: NBPE'S FINANCIAL CONDITION AND LIQUIDITY: CHANGES IN THE VALUES OF OR RETURNS ON INVESTMENTS THAT THE NBPE MAKES: CHANGES IN FINANCIAL MARKETS, INTEREST RATES OR INDUSTRY, GENERAL ECONOMIC OR POLITICAL CONDITIONS: AND THE GENERAL VOLATILITY OF THE CAPITAL MARKETS AND THE MARKET PRICE OF NBPE'S SHARES. BY THEIR NATURE. FORWARD-LOOKING STATEMENTS INVOLVE KNOWN AND UNKNOWN RISKS AND UNCERTAINTIES BECAUSE THEY RELATE TO EVENTS. AND DEPEND ON CIRCUMSTANCES THAT MAY OR

BY THEIR NATURE, FORWARD-LOOKING STATEMENTS INVOLVE KNOWN AND UNKNOWN RISKS AND UNCERTAINTIES BECAUSE THEY RELATE TO EVENTS, AND DEPEND ON CIRCUMSTANCES THAT MAY OR MAY NOT OCCUR IN THE FUTURE. FORWARD-LOOKING STATEMENTS ARE NOT GUARANTEES OF FUTURE PERFORMANCE. ANY FORWARD-LOOKING STATEMENTS ARE ONLY MADE AS AT THE DATE OF THE INVESTOR MATERIALS, AND NEITHER NBPE NOR THE INVESTMENT MANAGER ASSUMES ANY OBLIGATION TO UPDATE FORWARD-LOOKING STATEMENTS SET FORTH IN THE INVESTOR MATERIALS WHETHER AS A RESULT OF NEW INFORMATION, FUTURE EVENTS, OR OTHERWISE, EXCEPT AS REQUIRED BY LAW OR OTHER APPLICABLE REGULATION. IN LIGHT OF THESE RISKS, UNCERTAINTIES, AND ASSUMPTIONS, THE EVENTS DESCRIBED BY ANY SUCH FORWARD-LOOKING STATEMENTS MIGHT NOT OCCUR. NBPE QUALIFIES ANY AND ALL OF THEIR FORWARD-LOOKING STATEMENTS BY THESE CAUTIONARY FACTORS. PLEASE KEEP THIS CAUTIONARY NOTE IN MIND WHILE CONSIDERING THE INVESTOR MATERIALS. BY ACCEPTING AND READING THIS DOCUMENT AND/OR ATTENDING THE PRESENTATION TO WHICH THIS DOCUMENT RELATES YOU WILL BE DEEMED TO HAVE REPRESENTED, WARRANTED AND UNDERTAKEN FOR THE BENEFIT OF NBPE, THE INVESTMENT MANAGER, NEUBERGER BERMAN AND OTHERS THAT (A) YOU ARE OUTSIDE OF THE UNITED STATES AND ARE AN "INVESTMENT PROFESSIONAL" (AS DEFINED ABOVE), (B) YOU HAVE READ AND AGREE TO COMPLY WITH THE CONTENTS OF THIS NOTICE, YOU WILL KEEP THE INFORMATION IN THE INVESTOR MATERIALS AND DELIVERED DURING ANY PRESENTATION OR CONTAINTED IN ANY ACCOMPANYING DOCUMENT AND ALL INFORMATION ABOUT NEUBERGER BERMAN CONFIDENTIAL, AND WILL NOT REPRODUCE OR DISTRIBUTE, IN WHOLE OR IN PART, (DIRECTLY OR INDIRECTLY) ANY SUCH INFORMATION, UNTIL SUCH INFORMATION HAS BEEN MADE PUBLICLY AVAILABLE AND TAKE ALL REASONABLE STEPS TO PRESERVE SUCH CONFIDENTIALITY, AND (C) YOU ARE PERMITTED, IN ACCORDANCE WITH APPLICABLE LAWS, TO RECEIVE SUCH INFORMATION.

NBPE IS ESTABLISHED AS A CLOSED-END INVESTMENT COMPANY DOMICILED IN GUERNSEY. NBPE HAS RECEIVED THE NECESSARY CONSENT OF THE GUERNSEY FINANCIAL SERVICES COMMISSION. PAST PERFORMANCE IS NOT INDICATIVE OF, OR A GUARANTEE OF, FUTURE PERFORMANCE. PROSPECTIVE INVESTORS ARE ADVISED TO SEEK EXPERT LEGAL, FINANCIAL, TAX AND OTHER PROFESSIONAL ADVICE BEFORE MAKING ANY INVESTMENT DECISION. THE VALUE OF INVESTMENTS MAY FLUCTUATE. RESULTS ACHIEVED IN THE PAST NOT INDICATIVE OF, OR A GUARANTEE OF, FUTURE RESULTS.ANY OF OUR OPINIONS EXPRESSED HEREIN ARE OUR CURRENT OPINIONS ONLY AND MAY BE SUBJECT TO CHANGE. STATEMENTS MADE HEREIN ARE AS OF THE DATE OF THIS DOCUMENT AND SHOULD NOT BE RELIED UPON AS OF ANY SUBSEQUENT DATE. PAST PERFORMANCE IS NOT INDICATIVE OF, OR A GUARANTEE OF, FUTURE PERFORMANCE.

THIS DOCUMENT IS ISSUED BY NBPE WHOSE REGISTERED ADDRESS IS AT PO BOX 226 FLOOR 2 TRAFALGAR COURT, LES BANQUES ST. PETER PORT, GUERNSEY GY1 4LY. NB ALTERNATIVES ADVISERS LLC IS A REGISTERED INVESTMENT ADVISER IN THE UNITED STATES. NEUBERGER BERMAN IS A REGISTERED TRADEMARK. ALL RIGHTS RESERVED. ©2019 NB ALTERNATIVES ADVISERS LLC.